TRADE DEVELOPMENT AUTHORITY OF PAKISTAN

Pakistan - Algeria Trade Relationship





Algeria, located in North Africa spans an area of 2,381,740 km. The country is bordered by Libya, Mali, Mauritania, Morocco, Niger, Tunisia and Western Sahara. Owing to its proximity with Europe, most of the fossil fuels extracted from Algeria end up in Italy, France, Spain and the Netherlands whereas the country fulfils much of its demand for machinery and food items from markets such as China, India and Europe.

Algeria's trade with Pakistan has been in Algeria's favor. Algerian exports to Pakistan totaled USD 77.71 million against imports of USD 13.87 million in 2020; thus, Pakistan recorded a BoT deficit of USD 63.84 million with Algeria. However, an estimated of the Indicative Trade Potential reveals that Pakistan has a potential to export goods worth USD 849.12 million for the top-25 product category whereas Algeria's potential for the 25 leading product categories stood at USD 132.25 million. On contrary Pakistan's Export to Algeria is mere US\$ 13.87 million in the year 2020.

ECONOMIC INDICATORS

Capital: El Djazair

GDP (PPP): \$759.480 bn 2021 GDP Per Capita: \$16,568 (PPP)

GDP Growth: 5.5% in 2021 est

Population: 42.978 million

Exports of Goods in 2020: USD 21.58 bn Imports of Goods in 2020 USD 34.23 bn

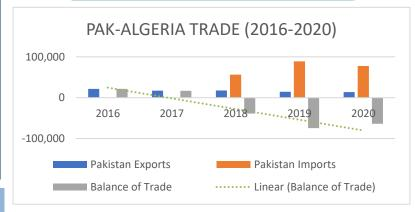
ms	\$ (Mn)	Export items	\$ (M
у,		Mineral fuels, mineral oils	

ALGERIA GLOBAL TOP 10 TRADE ITEMS

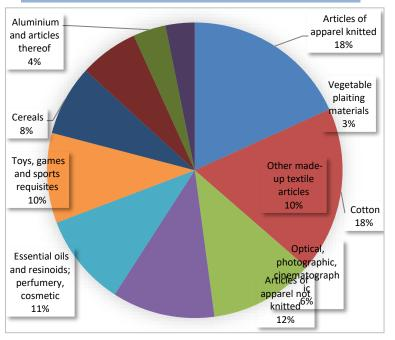
Import Items	\$ (Mn)	Export items	\$ (Mn)
Machinery, mechanical appliances	4,428	Mineral fuels, mineral oils and products	19,342
Cereals	2,715	Fertilisers	910
Electrical machinery and equipment	2,257	Inorganic chemicals	402
Commodities not elsewhere specified	2,243	Sugars and sugar confectionery	224
Vehicles other than railway or tramway	1,877	Salt; sulphur; earths and stone	141
Plastics and articles thereof	1,746	Edible fruit and nuts	138
Pharmaceutical products	1,656	Iron and steel	53
Dairy produce; birds' eggs; natural honey	1,268	Machinery, mechanical appliances	48
Articles of iron or steel	1,262	Organic chemicals	37
Iron and steel	1,104	Fish and crustaceans, molluscs	29

EXPORT POTENTIAL

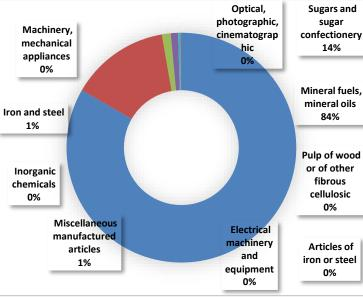
- 1: Articles of apparel & clothing knitted or crocheted
- 2: Essential oils
- 4: Cereals
- 5: Aluminum and articles
- 6: Leather & articles



EXPORTS TO ALGERIA IN 2020



Optical, photographic, Machinery, cinematograp



IMPORTS FROM ALGERIA IN 2020